

# **Faceplates**

- > Faceplate Packages
- > Modules
- **>** Cables
- > Mounting Hardware
- > Table Faceplate
- > Control Module
- > 50w Amplifier



### Techconnect faceplate configurator

Select the products and parts you need to see a visual representation of your end product.

vav.link/fc



# Wall-Mount Faceplate Package

Part of the Techconnect 3 system

Techconnect is a modular audio-visual faceplate family engineered especially for AV installers. A "surround" fits to a backbox (or "mudring" if your wall is hollow), then the modules fix in place to complete the installation. For 99% of professional AV installations the same set of modules are required, so Vision offer a simple package that contains a basic selection of modules as a starting point. Just select the length of the cable package you need to go with it.

TC3-PK FU SAP: 3446594 US SAP: 12939494

### **Module Package Contents**

**Mounting Hardware:** 

1 x 2-Gang UK Backbox TC3 BACKBOX2G [SAP:3446598]

1 x 2-Gang Surround TC3 SURR2G [SAP:3446603]

### Modules:

1 x VGA with Minijack TC3 VGAF3.5MM [SAP:3446585]

1 x USB (B-type on front) TC3 USBB [SAP:3446581]

1 x HDMI TC3 HDMI [SAP:3446573]

3 x Blanks TC3 BLANK [SAP:3446572]



vav.link/tc3-pk

Comes with your choice of complementary Cable Lengths













### **Matt White**

Pure white with a chiselled profile, Techconnect3 also has 11 mm of flat space above and below the connectors for information or company branding stickers.



### Screw-In Modules

The modules have a tab that hooks into the surround at the bottom, then a couple of turns of the pre-installed screws locks the modules into place.



Techconnect3 has shorter modules and extra ribbing to reduce module flex. On parts where flex is desirable to avoid shattering ABS plastic is used.



### Improved Fit and Finish

Techconnect3 has more space behind the modules stash cables, and narrower and more even gaps between modules.





### TC3 50w Amplifier

TC3-AMP / SAP: 3446595

Extremely small 2 x 25 w (RMS) at 8 ohms Digital Amp 2 x Stereo inputs (Input 1 duplicated on front and rear)

IR Remote control included





### **TC3 Control Module**

TC3-CTL / SAP: 3446596

Control projectors etc via IR, RS-232, RS-485, and 12V Schedule commands



### TC3 50w Amplifier with Speakers

TC3-AMP+ / SAP: 8468232

Extremely small 2 x 25 w (RMS) at 8 ohms Digital Amp 2 x Stereo inputs (Input 1 duplicated on front and rear) IR Remote control included Pair of 5.25" loudspeakers included

vav.link/tc3-ampplus



Powered by mains power or batteries





### **TC3 Control Module**

TC3-CTL/2 / SAP: 7754754

Controls multiple AV devices simultaneously with IR, RS-232, and 12V Scheduled commands for signage applications Powered by mains power Backlit buttons with variable colour





### TC3 Minijack Module (phoenix on rear)

TC3 3.5MM/V2 / SAP: 5354529

Occupies 1 module space Ideal for use with stereo audio cable Phoenix connector at rear Pass-through on rear Input on front disconnects rear input

vav.link/tc3\_3-5mm-v2



### **TC3 Blank Module**

TC3 BLANK / SAP: 3446572

Simple blank modules for blanking off unused slots in the surround Occupies 1 module space

vav.link/tc3\_blank



### **TC3 Brush Module**

TC3 BRUSH / SAP: 4726966

Simple double-width module with hole for pulling cables out Brushes over 42 x 22 mm (1.65" x 0.87") cable Occupies 2 module spaces

vav.link/tc3\_brush



### **TC3 HDMI Module**

TC3 HDMI / SAP: 3446573

HDMI module v2.0 (4K @ 30 Hz) Includes short cable at rear with female HDMI

Carries digital audio and video over one cable Occupies 1 module space

vav.link/tc3\_hdmi





### TC3 HDMI+ Module

TC3 HDMI+ / SAP: 7345515

HDMI module v2.0 (4K @ 60 Hz) Includes short cable at rear with female HDMI

Booster inline

Thicker copper to solve problem installations



vav.link/tc3\_hdmiplus



TC3 RJ45 / SAP: 3446576

Occupies 1 module space RJ45 socket at rear



vav.link/tc3\_rj45



### **TC3 UK Power Socket Module**

TC3 PWRUK / SAP: 4875953

Occupies 3 module spaces Grounded UK power socket Ideal for table applications in Vision's table faceplate



vav.link/tc3\_pwruk



TC3 USBA / SAP: 3446580

TC3 USB-A to USB-B Module

"B" type socket on the rear as found on a printer chassis

"A" type socket on front as found on a laptop

Occupies 1 module space USB 3.0 (backward compatible with 2.0)



vav.link/tc3\_usba



### TC3 USB-B to USB-A Module

TC3 USBB / SAP: 3446581

"A" type socket on the rear as found on a laptop chassis

"B" type socket on the front as found on a printer chassis

Occupies 1 module space

USB 3.0 (backward compatible with 2.0)



vav.link/tc3\_usbb



### TC3 USB-B to USB-A Module with active booster circuit

TC3 USBB+ / SAP: 3446582

"B" type socket on the front as found on a printer chassis

"A" type socket on the rear as found on a laptop chassis

Active circuit uses 5v carried on USB to boost signal

Occupies 1 module space

USB 3.0 (backward compatible with 2.0)



vav.link/tc3\_usbbplus



### **Techconnect USB-C module**

TC3 USBC / SAP: 4783744

"C" type socket on the front Tail on rear with HDMI and USB-A sockets HDMI 4K @ 60 Hz **USB 3.0** 

Active circuit boosts signals



vav.link/tc3\_usbc



### TC3 VGA and Audio Module (phoenix on rear)

TC3 VGAF3.5MM / SAP: 3446585

Female 15-pin D-sub connector for PC output With a 3.5mm Minijack socket for stereo audio Phoenix connector at rear

Not labeled

Occupies 1 module space





### TC3 VGA and Audio Module

TC3 VGAF3.5MMD / SAP: 3446586

Female 15-pin D-sub connector for PC output With a 3.5mm Minijack socket for stereo audio Female D-Sub (VGA connector) on rear instead of phoenix connector Not labeled Occupies 1 module space





### TC3 VGA Module (phoenix on rear)

TC3 VGAF / SAP: 3446584

Female 15-pin D-sub connector for PC output Phoenix connector at rear Occupies 1 module space



### **Cables**





### White HDMI Cable

High-Speed White HDMI Cable with Ethernet. Compact gold-plated connector. Tested to Category 2.

### 0.5m (1.6ft)

TC 0.5MHDMI / SAP: 3058973

vav.link/tc\_0-5mhdmi

### 1.5m (4.9ft)

TC 1.5MHDMI / SAP: 4500873

vav.link/tc\_1-5mhdmi

### 3m (9.8ft)

TC2 3MHDMI / SAP: 3000666

vav.link/tc2\_3mhdmi

### 10m (32.8ft)

TC2 10MHDMI / SAP: 2746864

vav.link/tc2\_10mhdmi

### 20m (65.6ft)

TC 20MHDMI+ / SAP: 4842771

vav.link/tc\_20mhdmiplus

### 1m (3.2ft)

TC 1MHDMI / SAP: 3058974

vav.link/tc\_1mhdmi

### 2m (6.5ft)

TC 2MHDMI / SAP: 3265151

vav.link/tc\_2mhdmi

### 5m (16.4ft)

TC2 5MHDMI / SAP: 2746863

vav.link/tc2\_5mhdmi

### 15m (49.2ft)

TC2 15MHDMI / SAP: 2746865

vav.link/tc2\_15mhdmi

### 30m (98.4ft)

TC 30MHDMI+ / SAP: 4842772



### White USB 2.0 Cable

USB-A is the type of connector which plugs into your laptop. USB-B is the end that plugs into your printer.

High quality braided shield and ferrite core connector at both ends to shield against EMF and RF interference.

\*10m+ models have an in-line active booster (48 mm / 1.9" long x 25 mm / 0.98" wide) integrated half way along cable.

When used with Vision's Techconnect modular faceplate, we recommend using the TC2 USB+ active booster module with all cables longer than 5m (16.4 ft).

### 10m (32.8ft)

TC 10MUSB+/2 / SAP: 7428313

vav.link/tc\_10musbplus-2

### 1m (3.2ft)

TC 1MUSB / SAP: 3265177

vav.link/tc\_1musb

### 3m (9.8ft)

TC2 3MUSB / SAP: 3004700

vav.link/tc2\_3musb

### 10m (32.8ft)

TC2 10MUSB+ / SAP: 3244188

vav.link/tc2\_10musbplus

### 15m (49.2ft)

TC 15MUSB+/2 / SAP: 7419234

vav.link/tc\_15musbplus-2

### 2m (6.5ft)

TC 2MUSB / SAP: 3265178

vav.link/tc\_2musb

### 5m (16.4ft)

TC2 5MUSB / SAP: 3004951

vav.link/tc2\_5musb

### 15m (49.2ft)

TC2 15MUSB+ / SAP: 3004953

vav.link/tc2\_15musbplus







### White VGA to Phoenix Cable

A moulded connector on one end, and a male phoenix connector on the other end which can be plugged directly into the rear of module.

3m (9.8ft)

TC2 3MVGA / SAP: 3000667

10m (33 ft)

TC2 10MVGA / SAP: 1461166 vav.link/tc2\_10mvga

20m (65.6ft)

TC2 20MVGA / SAP: 1461174 vav.link/tc2\_20mvga

5m (16 ft)

TC2 5MVGA / SAP: 2042118 vav.link/tc2\_5mvga

15m (49.2ft)

TC2 15MVGA / SAP: 1461168 vav.link/tc2\_15mvga

# **Mounting Hardware**





### **TC3 Table Faceplate**

TC3 SURRTB / SAP: 4875951

Fits into table
Chassis and surround included
Accommodates up to 9 modules (not included)
Very high quality fit and finish
Matt black





### TC3 UK 2-Gang Drywall Mudring

TC2 MUDRING2G / SAP: 1643908

Fixes double-gang Techconnect surround into hollow dry walls
Flush Mount

vav.link/tc2\_mudring2g



### TC3 UK 1-Gang Surface-Mount Backbox

TC3 BACKBOX1G / SAP: 3446597

Fixes single-gang Techconnect surround to walls.

Surface Mount





### TC3 UK 2-Gang Surface-Mount Backbox

TC3 BACKBOX2G / SAP: 3446598

Fixes double-gang Techconnect surround to walls.

Surface Mount





### TC3 UK 1-Gang Surround

TC3 SURRIG / SAP: 3446602

Single-gang frame which accommodates two modules (not included)

Fits to any standard single-gang UK backbox (pattress) or mudring





### TC3 UK 2-Gang Surround

TC3 SURR2G / SAP: 3446603

Double-gang frame which accommodates five modules (not included)
Fits to any standard double-gang UK backbox (pattress) or mudring

vav.link/tc3\_surr2g



### TC3 Belgian 65mm Surround

TC3 SURRBE65 / SAP: 3446591

Frame which accommodates four modules (not included)

Fits to standard 65mm/ 2.56" Le Grand trunking



# **TC3 Table Faceplate**

### Part of the Techconnect 3 system

Part of Vision's Techconnect modular AV faceplate family, this table surround allows seamless AV integration into boardroom and meeting room tables.



### **Tactile Quality**

Lift the lid and feel the weight. Strong, finely finished materials have been selected to make this product.



#### Α4

The bezel is very similar in size to an A4 piece of paper – slightly narrower.



#### Cable Tie Points

Vision takes ease of installation seriously. Installers will enjoy multiple 6 mm / 0.23" fixing holes for securing cables underneath the chassis.



### **Optional Power Sockets**

Choose Vision's Schuko (EU) or 1363 (UK) power socket modules (Part numbers TC3 PWREU or TC3 PWRUK).



### Plug In And Close

A 15 mm / 0.6" gap around the lid means you can plug-in or pull-up, then close the lid to get back table space for your meeting.



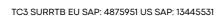
### Slow-Close

Throw the lid closed and a damperslows the lid, closing silently.



### 9-Module Capacity

Mix and match the modules you need in a future-proof enclosure.



Fits into table

Chassis and surround included
Accommodates up to 9 modules (not included)
Very high quality fit and finish
Matt black



vav.link/tc3\_surrtb







TC3-CTL EU SAP: 3446596 US SAP: 12939501

Control projectors etc via IR, RS-232, RS-485, and 12V

Powered by mains power or batteries



vav.link/tc3-ctl



## **TC3 Control Module**

### Part of the Techconnect 3 system

Techconnect Control is the most flexible professional AV control device available. This simple control panel controls all of your AV equipment – projectors, flat panels, amplifiers, and screens – simultaneously and only presents users with the functions they use every day. No tech support calls and no losing remote controls. All in a secure Techconnect module. Perfect for presentation rooms or meeting spaces.



### Simple Setup Mode

Hold down the two middle buttons to put into learn mode, point the original device remote at the front of the Control and program a code per button.



### **Code Library**

An integrated library of IR and RS-232 codes speed programming up. For example if you learn the codes for a projector those codes will be automatically uploaded to the database so that the next installer who needs those codes will find them in the software library.



Commands can be delayed up to 60 seconds. For example when you turn a projector on it takes time to warm up so the motorised screen doesn't come down until the projector is ready.



### **Easy Wiring**

To speed up installation it comes with a short 9-pin serial cable which plugs into the phoenix port on the Control.



### **Advanced Setup Mode**

Connect to a PC and use the included software to allocate multiple RS-232. IR, and 12v triggers to each button.



#### **Extension Keypad**

If more than six buttons are required the software allows you to add another Control as an extension keypad.



The Control comes with a mains power adaptor, but can also be powered by 2 x AAA batteries (not included).



### Duplication

Programs can be saved to a PC making duplication for a roll out simple.



Clear caps unclip off the buttons from the front to allow label changes.



### **Backlit buttons**

Backlit buttons are easy to read.



### Schedulina

Once programmed a schedule can be setup. e.g. turn the digital signage in a store off at midnight every night.

# TC3 50w Amplifier

### Part of the Techconnect 3 system



#### Front Panel Input

Two Inputs are wired into the rear with removable phoenix connectors, but Input 1 is also duplicated on the front panel with a minijack socket for convenience. This "halfnormalled" input disconnects.



#### Remote Control

A remote control is included and IR receivers are positioned on the front and rear for integration with a control system such as the Techconnect Control. Note: there is no tone control with this amplifier. Our spare remote controls have tone buttons but they do not work with this product.



### **D-Class Amplifier**

Digital amplifiers use no power unless they are amplifying program, so even on at full volume; unless it is receiving input it is effectively off. Digital amplifiers also have the advantage of running cold so a bulky heatsink is not necessary.



### **Preset Memory**

By default when power is activated the Techconnect Amp turns on and resumes the most recent settings. For hospitality applications it can be set to return to a preset input and level whenever it is powered on – for example in hotel guest rooms.



### Easy to Install and Uninstall

A robust module that is easy to install or remove and disconnect from the front. Removable phoenix connectors allow non-technical end users to uninstall it very easily if required.



### **Power Four Speakers**

Don't let size deceive you: this Amp can drive into a 4 ohm load allowing you to power up to four 8 ohm speakers (or two 4 ohm speakers).



### Close at Hand

Can be positioned anywhere in the room making it perfect for training rooms, boardrooms, and classrooms,



### Integrated Techconnect Family

Included is a single-gang backbox and surround, or alternatively you can mount it in a double-gang surround with other Techconnect modules.



Ideal when you don't have furniture to sit an amplifier on, and because it is mounted to the wall it is much less obvious as a target for theft.



### Cables Included

Speaker cable is included plus short input cables are included for connection to the rear of adjacent input modules on the



A simple clear control interface makes the product easy to use long press on the dial to power on and off. Short press to change input.



By using latest low-impedance digital amplifier chip technology the new Techconnect Amp module outputs a massive 2 x 25 watts RMS (at 8 ohms) but fits into the space of a double-space Techconnect

Suited to meeting spaces, museums, and presentation suites.

TC3-AMP EU SAP: 3446595 US SAP: 12939499 TC3-AMP+SP-1800 EU SAP: 3692237 US SAP: 70017401 TC3-AMP+CS-1900 EU SAP: 5356158

Extremely small 2 x 25 w (RMS) at 8 ohms

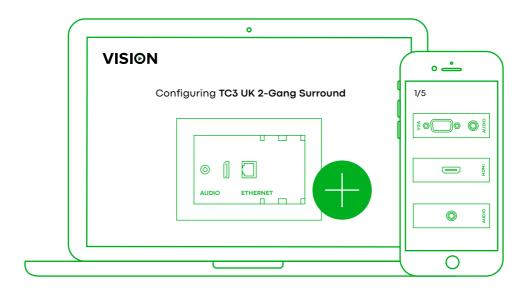
Digital Amp 2 x Stereo inputs (Input 1 duplicated on IR Remote control included



vav.link/tc3-amp

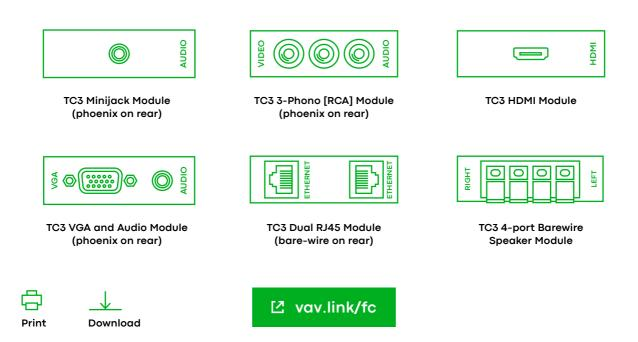


# Build your own faceplate using our Techconnect Faceplate Configurator



Select the products and parts you need to see a visual representation of your end product and create a shopping list with all the technical details.

### Your shopping list



Product		Part Number	Info	Link
3	TC3 50w Amplifier	ТСЗ-АМР		vav.link/tc3-amp
1	TC3 50w Amplifier with Speakers	TC3-AMP+		vav.link/tc3-ampplus
	TC3 Control Module	TC3-CTL		vav.link/tc3-ctl
Starte Starte	TC3 Control Module	TC3-CTL/2		vav.link/tc3-ctl-2
	TC3 Minijack Module (phoenix on rear)	TC3 3.5MM/V2		vav.link/tc3_3-5mm-v2
	TC3 Blank Module	TC3 BLANK		vav.link/tc3_blank
•	TC3 Brush Module	TC3 BRUSH		vav.link/tc3_brush
4	TC3 HDMI Module	TC3 HDMI		vav.link/tc3_hdmi
~	TC3 HDMI+ Module	TC3 HDMI+		vav.link/tc3_hdmiplus
	TC3 UK Power Socket Module	TC3 PWRUK		vav.link/tc3_pwruk
	TC3 RJ45 Module	TC3 RJ45		vav.link/tc3_rj45
4	TC3 USB-A to USB-B Module	TC3 USBA		vav.link/tc3_usba
1	TC3 USB-B to USB-A Module	TC3 USBB		vav.link/tc3_usbb
4	TC3 USB-B to USB-A Module with active booster circuit	TC3 USBB+	Connector: USB-A (female); USB-B (female)	vav.link/tc3_usbbplus
2.	Techconnect USB-C module	TC3 USBC		vav.link/tc3_usbc
	TC3 VGA and Audio Module (phoenix on rear)	TC3 VGAF3.5MM		vav.link/tc3_vgaf3-5mm
	TC3 VGA and Audio Module	TC3 VGAF3.5MMD		vav.link/tc3_vgaf3-5mmd
	TC3 VGA Module (phoenix on rear)	TC3 VGAF		vav.link/tc3_vgaf

### Cables

Product		Part Number	Info	Link
24	White VGA to Phoenix Cable 5m (16 ft)	TC2 5MVGA	Colour: White Connector: VGA (male) Length: 5m (16ft)	vav.link/tc2_5mvga
4	White VGA to Phoenix Cable 10m (33 ft)	TC2 10MVGA	Colour: White Connector: VGA (male) Length: 10m (33ft)	vav.link/tc2_10mvga
	White HDMI Cable 3m (9.8ft)	TC2 3MHDMI	Colour: White Connector: HDMI (male) Length: 3m (10ft)	vav.link/tc2_3mhdmi
0	Black HDMI Cable 3m (9.8ft)	TC 3MHDMI/BL	Colour: Black Connector: HDMI (male) Length: 3m (10ft)	vav.link/tc_3mhdmi-bl
9	White HDMI Cable 5m (16.4ft)	TC2 5MHDMI	Colour: White Connector: HDMI (male) Length: 5m (16ft)	vav.link/tc2_5mhdmi
0	Black HDMI Cable 5m (16.4ft)	TC 5MHDMI/BL	Colour: Black Connector: HDMI (male) Length: 5m (16ft)	vav.link/tc_5mhdmi-bl
9	White HDMI Cable 10m (32.8ft)	TC2 10MHDMI	Colour: White Connector: HDMI (male) Length: 10m (33ft)	vav.link/tc2_10mhdmi
0	Black HDMI Cable 10m (32.8ft)	TC 10MHDMI/BL	Colour: Black Connector: HDMI (male) Length: 10m (33ft)	vav.link/tc_10mhdmi-bl
	White HDMI Cable 15m (49.2ft)	TC2 15MHDMI	Colour: White Connector: HDMI (male) Length: 15m (49ft)	vav.link/tc2_15mhdmi
-	White VGA to Phoenix Cable 15m (49.2ft)	TC2 15MVGA	Colour: White Connector: VGA (male) Length: 15m (49ft)	vav.link/tc2_15mvga
10.	White USB 2.0 Cable 3m (9.8ft)	TC2 3MUSB	Colour: White Connector: USB-A (male); USB-B (male) Length: 3m (10ft)	vav.link/tc2_3musb
0	Black USB 2.0 Cable 3m (9.8ft)	TC 3MUSB/BL	Colour: Black Connector: USB-A (male); USB-B (male) Length: 3m (10ft)	vav.link/tc_3musb-bl
P	White USB 2.0 Cable 5m (16.4ft)	TC2 5MUSB	Colour: White Connector: USB-A (male); USB-B (male) Length: 5m (16ft)	vav.link/tc2_5musb
0	Black USB 2.0 Cable 5m (16.4ft)	TC 5MUSB/BL	Colour: Black Connector: USB-A (male); USB-B (male) Length: 5m (16ft)	vav.link/tc_5musb-bl

### Cables

Product		Part Number	Info	Link
f <b>a</b>	White USB 2.0 Cable 10m (32.8ft) with active booster	TC 10MUSB+/2	Colour: White Connector: USB-A (male); USB-B (male) Length: 10m (33ft)	vav.link/tc_10musbplus-2
19	Black USB 2.0 Cable 10m (32.8ft) with active booster	TC 10MUSB+/BL/2	Colour: Black Connector: USB-A (male); USB-B (male) Length: 10m (33ft)	vav.link/tc_10musbplus-bl-2
iQ.	White USB 2.0 Cable 15m (49.2ft) with active booster	TC 15MUSB+/2	Colour: White Connector: USB-A (male); USB-B (male) Length: 15m (49ft)	vav.link/tc_15musbplus-2
19	Black USB 2.0 Cable 15m (49.2ft) with active booster	TC 15MUSB+/BL	Colour: Black Connector: USB-A (male); USB-B (male) Length: 15m (49ft)	vav.link/tc_15musbplus-bl
19	Black USB 2.0 Cable 15m (49.2ft) with active booster	TC 15MUSB+/BL/2	Colour: Black Connector: USB-A (male); USB-B (male) Length: 15m (49ft)	vav.link/tc_15musbplus-bl-2

# **Mounting Hardware**

Product		Part Number	Info	Link
200	TC3 UK 1-Gang Surface-Mount Backbox	TC3 BACKBOX1G	Colour: White	vav.link/tc3_backbox1g
	TC3 UK 2-Gang Surface-Mount Backbox	TC3 BACKBOX2G	Colour: White	vav.link/tc3_backbox2g
0	TC3 UK 2-Gang Drywall Mudring	TC2 MUDRING2G		vav.link/tc2_mudring2g
	TC3 UK 1-Gang Surround	TC3 SURRIG	Colour: White	vav.link/tc3_surr1g
	TC3 UK 2-Gang Surround	TC3 SURR2G		vav.link/tc3_surr2g
	TC3 Table Faceplate	TC3 SURRTB		vav.link/tc3_surrtb
	TC3 Belgian 65mm Surround	TC3 SURRBE65		vav.link/tc3_surrbe65